

2020 ECONOMIC SURVEY

Table of Contents

Introduction	1
General attorney responses	2
Position and knowledge of practice operations	2
Personnel employed	3
What is the method of compensation for associates in your firm?	4
2020 / 2018 Comparative:	
Annual compensation – Associates by experience	4
Annual compensation – Legal Secretary by experience	5
Annual compensation – Legal Assistants by experience	5
Metro v Non-metro area annual compensation	6
Benefits offered to attract and retain personnel	7
What services does your firm contract out?	8
What percentage of your gross income is spent on non-salaried overhead?	8
What percentage of your gross income is spent on professional salaries?	9
What percentage of gross income is spent on technology, research, subscriptions and	
group health insurance?	9
Percentage of 2020 gross fees by area of practice	10
What percentage of 2020 fees was used in certain billing methods?	11
How often do you bill clients?	11
How often do you adjust hourly rates?	12
The percentage of fees that were uncollectable comparative in 2020/2018	12
How was your firm's revenue impacted by the pandemic?	13
To what degree were client services that your firm provides impacted by the pandemic?	13
To what degree was the well-being of your firm's employees impacted by the pandemic?	14
Does your firm provide well-being resources or programs (e.g. related to physical, emotional	al,
and mental wellness) to its employees?	14
Does your firm have a formal well-being initiative?	15
If so, is your firm a signatory to the National Well-Being Pledge for Legal Employers?	15
If not, which of the following is the most significant barrier that prevents your firm from	
having a formal well-being initiative?	16

Table of Contents

(Continued)

Respondents by county	. 16
Respondents by gender	. 17
Respondents by age group	. 17
Respondents by ethnic background	. 18
Respondent's legal education and training	. 18
What is your type of employment?	. 19
What is the status of your practice/employment?	. 19
On average, how many billable hours do you have per year, comparative 2020/2018?	. 20
When you charge on an hourly basis, what is your standard hourly rate?	. 20
Are you in private practice?	. 21
How many years have you been in private practice?	. 21
How long have you been a licensed attorney?	. 22
On average, your personal annual income from practicing law, comparative 2020/2018	. 22
What is the size of your firm?	. 23
Size of firm comparative 2020/2018	. 23
What is the structure of your firm?	. 24
Structure of firm comparative 2020/2018	. 24
Thoughts on the economic circumstances of practicing law compared to last year	. 25
In an average month, how many hours do you spend on civic/community work?	. 25
In an average month, how many hours do you spend on pro bono legal work?	. 26
How many work days in 2020 did you take for vacation time?	. 26
With regards to your own activities, the quantity of work comparative 2020/2018	. 27
The factors determining fees	. 28
Thoughts on future demands for paid billable lawyers services	. 29
Do you have professional liability insurance?	. 29
Thoughts on requirements and disclosures for professional liability insurance	. 30
What types of advertising/marketing do you or your firm use	. 31
Thoughts of your legal profession	. 31
Thoughts on the economic circumstances of practicing law	- 33

INTRODUCTION

The 2020 Mississippi Bar Economic Survey was administered electronically in June 2021. The survey was made available to all Bar attorneys through a link emailed to them.

The questions for the survey were suggested by The Mississippi Bar. The accounting firm of Grantham Poole was responsible for the administration and tabulation of the survey and its results. The last survey was conducted in 2019 using 2018 financial data. Where appropriate, comparative data is shown.

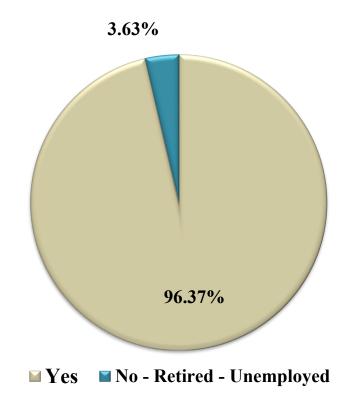
A total of 441 Mississippi licensed attorneys responded and completed the survey. Of the responses received, the largest percentages were from Hinds county (27.92%), Madison county (11.66%) and Harrison county (9.54%). Over 12.37% of the respondents were out-of-state. General characteristics noted in the results included the following:

- 59.72% of the respondents were male; 40.28% were female
- 87.28% of the respondents were Caucasian, 9.89% of respondents were African American
- 93.99% of the respondents work full-time in the practice of law
- 53.00% graduated from the University of Mississippi School of Law; 27.92% graduated from the Mississippi College School of Law; 19.08% received their law degrees from other institutions
- Most participants were employees and almost half were under the age of 44.

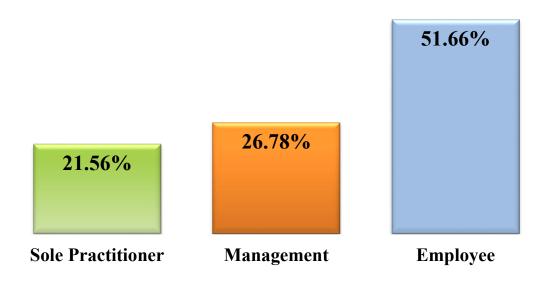
The charts that follow illustrate the answers to questions relating to firm structure and size, income and salaries, hourly rates and billable hours, marketing and personal satisfaction with the profession.

Thank you for your participation.

Are you an active practicing member of the Bar?

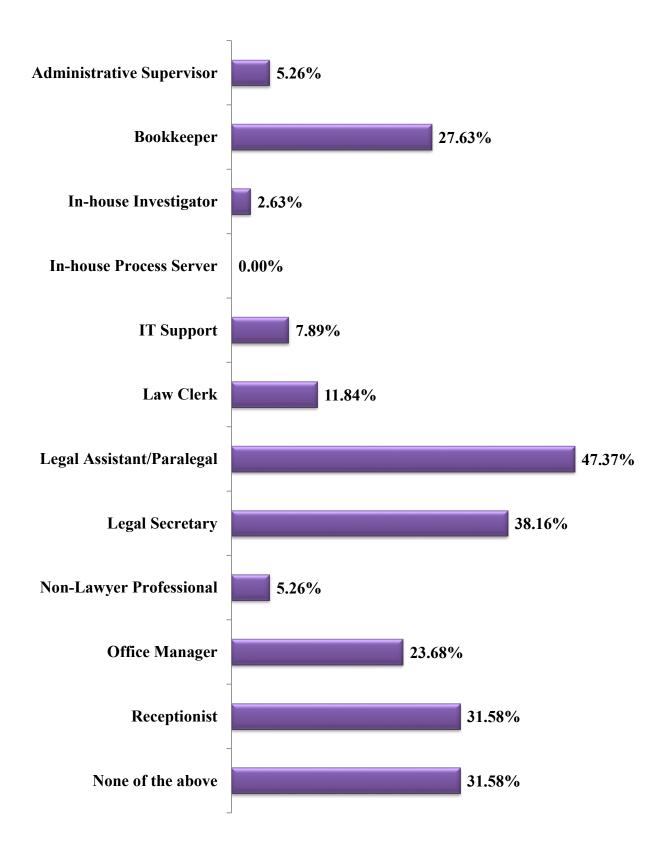


Position and knowledge of practice operations




FIRM /EMPLOYER / EMPLOYEE DATA

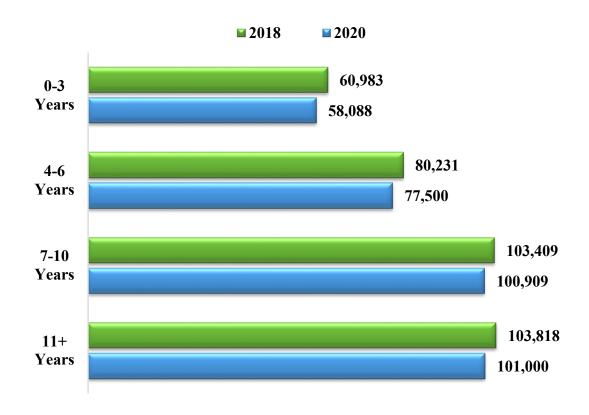
Personnel you or your office employs



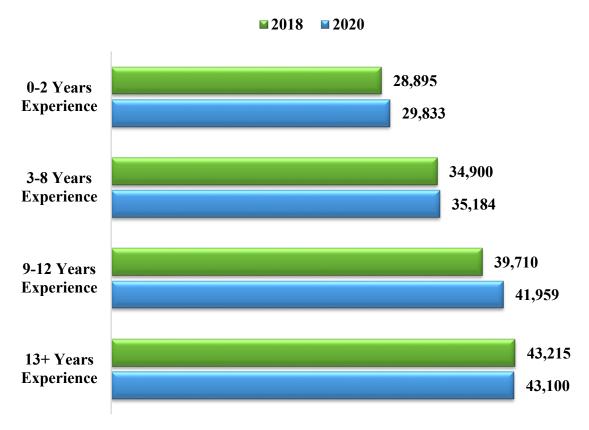
If you have associates, what is the usual method of compensation?



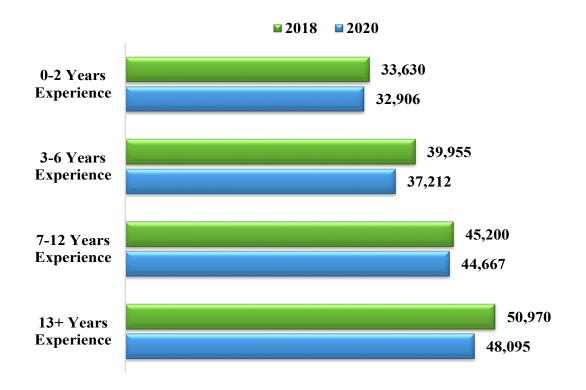
What is the annual salary of an associate in your firm by experience? (2020 / 2018 Comparative)



What is the annual salary of a secretary in your firm? (2020 / 2018 Comparative)



What is the annual salary of a legal assistant/paralegal in your firm? (2020 / 2018 Comparative)



Annual Salary Metro / Non-Metro Comparative

(Metro area is defined as Hinds, Madison and Rankin Counties)

What is the annual salary of an Associate in your firm by experience?

	Metro	Non-Metro	
0-3 Years	70,000	54,423	
4-6 Years	68,333	81,429	
7-10 Years	84,000	115,000	
11+ Years	94,000	105,000	

What is the annual salary of a Secretary in your firm?

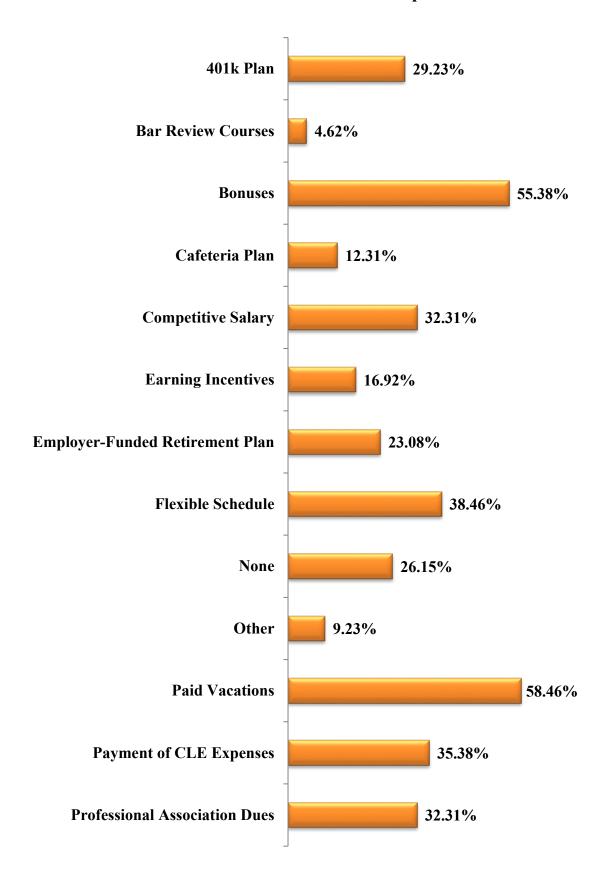
		Metro	Non-Metro
0-2 Years		25,000	30,686
3-8 Years		30,250	36,500
9-12 Years		35,400	44,692
13+ Years	*	32,750	46,864

What is the annual salary of a Legal Assistant/Paralegal in your firm?

	Metro	Non-Metro
0-2 Years	32,833	32,950
3-6 Years	36,167	37,782
7-12 Years	45,000	44,538
13+ Years	43,833	49,800

^{*} Metro salaries calculated lower due to lack of responses to each question. The Non-Metro firms provided much more detailed information. Not all large firm survey participants had access to salary information.

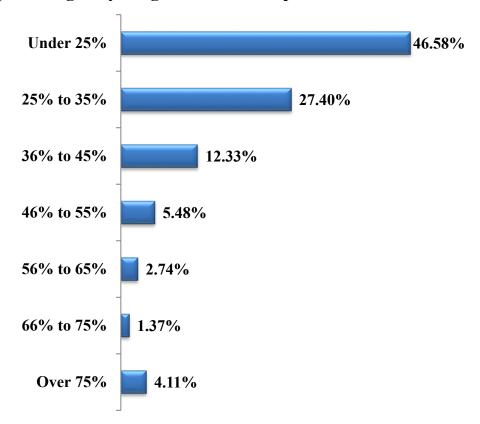
Benefits offered to attract and retain personnel



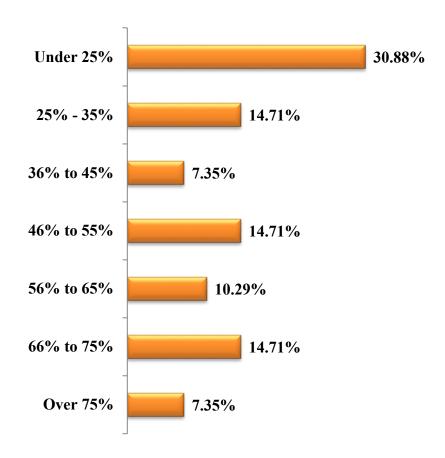
Do you contract for the following services?



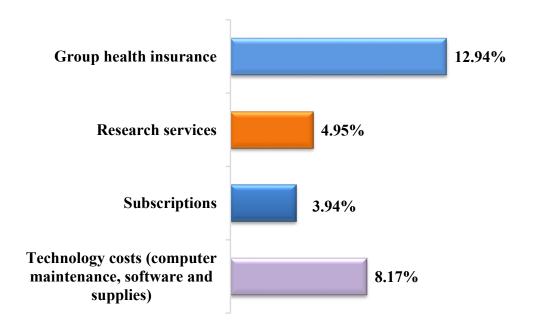
What percentage of your gross income is spent on non-salaried overhead?



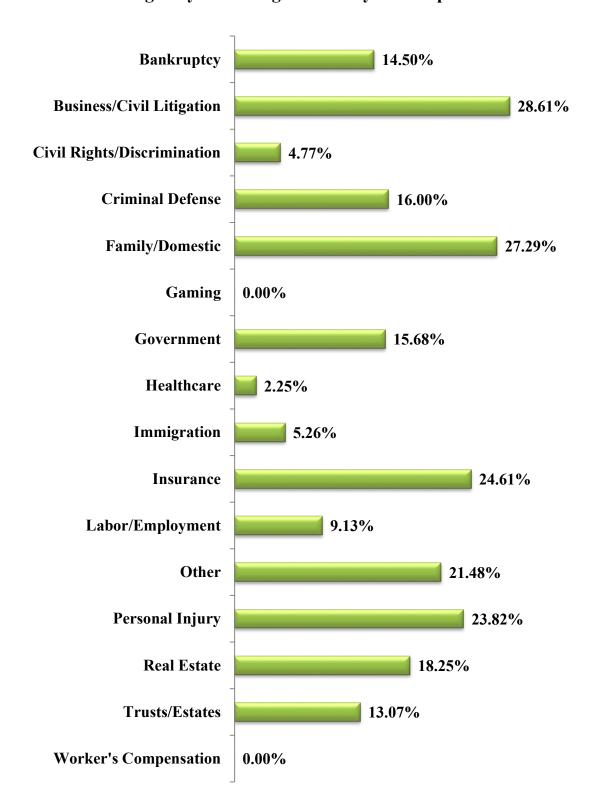
What percentage of your gross income is spent on professional salaries?



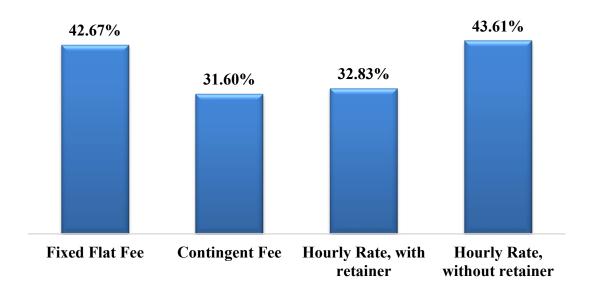
What percentage of gross income is spent on the following: (expense ÷ gross fees)?



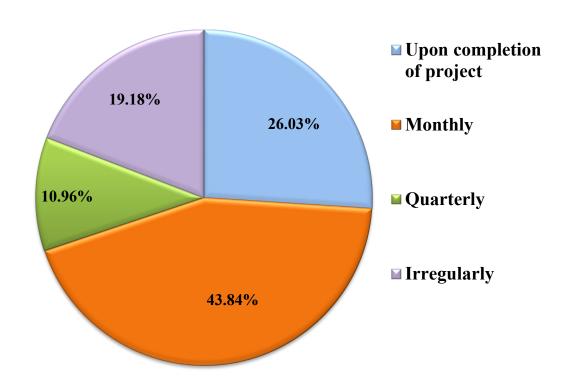
Percentage of your 2020 gross fees by area of practice



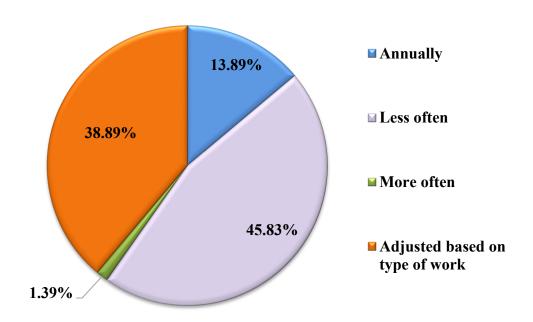
During 2020, what percentage of fees was billed using the following billing methods?



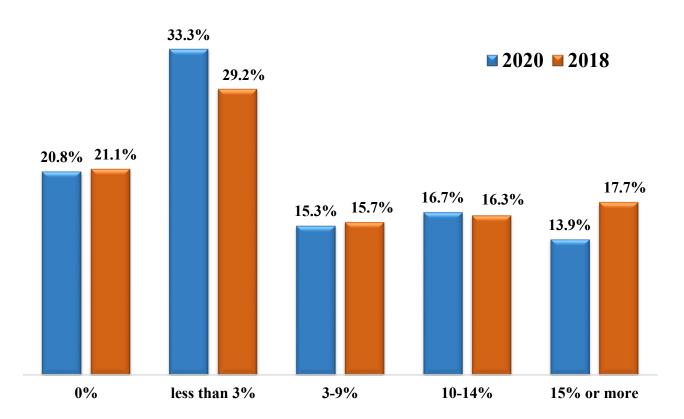
How often do you usually bill clients?




How often do you adjust hourly rates?




The percentage of fees that were uncollectable in 2020 was –




How was your firm's revenue impacted by the pandemic?



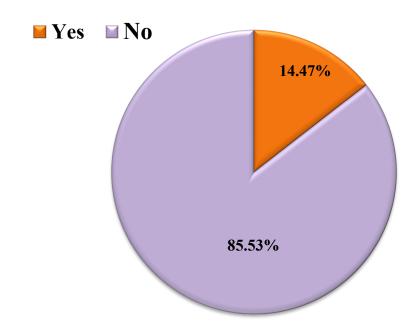
To what degree were client services that your firm provides impacted by the pandemic:



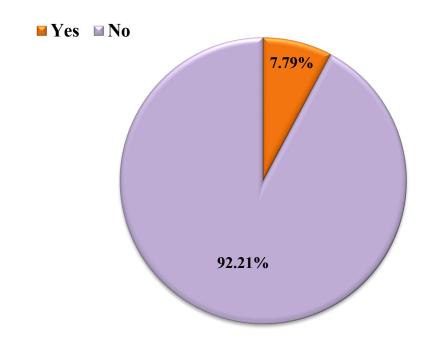
To what degree was the well-being of your firm's employees impacted by the pandemic:



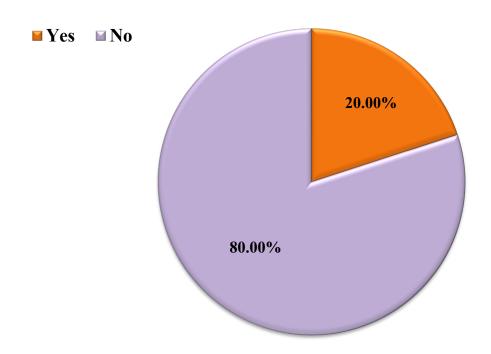
Does your firm provide well-being resources or programs (e.g. related to physical, emotional, and mental wellness) to its employees?



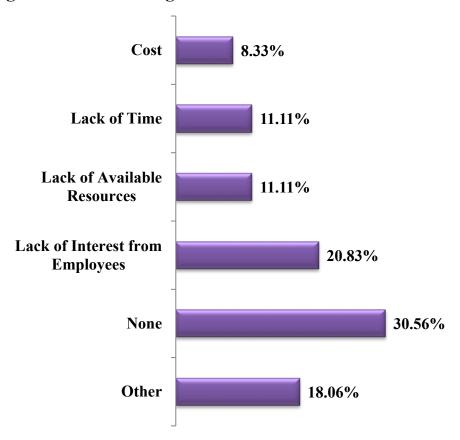
Does your firm have a formal well-being initiative?



If so, is your firm a signatory to the National Well-Being Pledge for Legal Employers?



If not, which of the following is the most significant barrier that prevents your firm from having a formal well-being initiative?

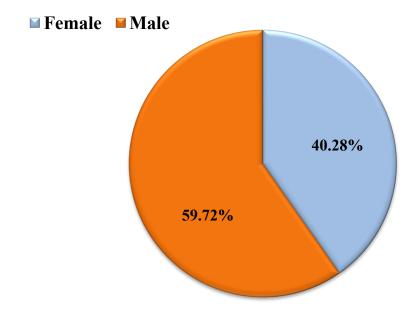


In what Mississippi County is your office located?

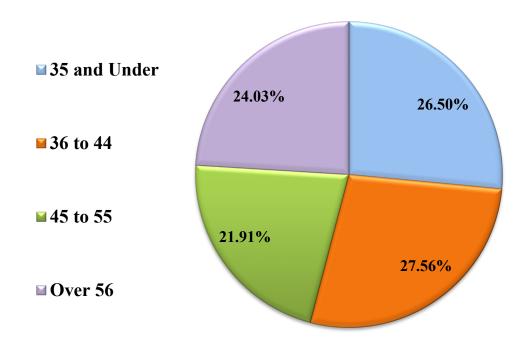
Adams	1.06%	Lauderdale	0.35%
Bolivar	1.06%	Lee	2.83%
Coahoma	0.71%	Leflore	0.71%
Copiah	0.35%	Lincoln	0.71%
Covington	0.35%	Lowndes	0.71%
DeSoto	2.12%	Madison	11.66%
Forrest	2.47%	Monroe	0.35%
Franklin	0.35%	Neshoba	0.71%
Greene	0.35%	Oktibbeha	1.06%
Grenada	0.71%	Panola	0.35%
Hancock	1.06%	Pike	0.71%
Harrison	9.54%	Rankin	4.24%
Hinds	27.92%	Sunflower	0.35%
Jackson	3.53%	Warren	1.06%
Jones	0.35%	Washington	1.06%
Lafayette	7.07%	Yazoo	0.35%
Lamar	1.41%	N/A - Out of State	12.37%

Counties not shown did not participate in survey.

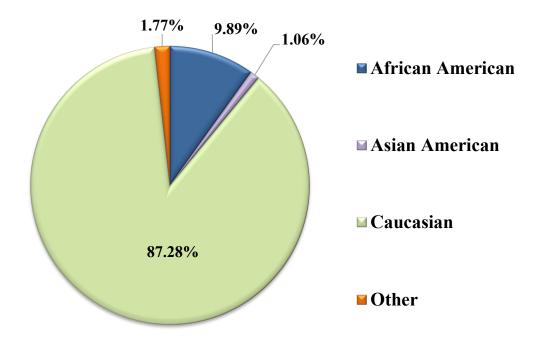
Respondents Gender



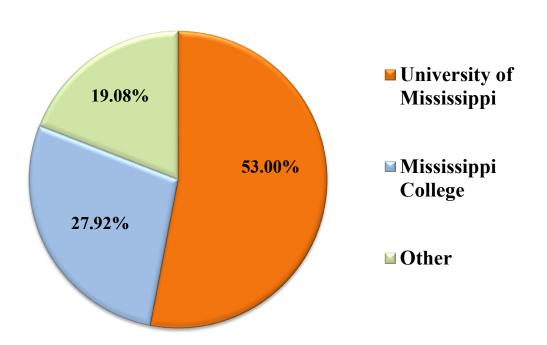
Respondents Age Group



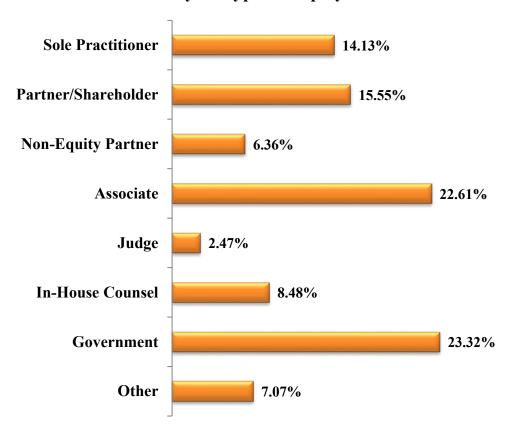
Racial / Ethnic Background of Respondents



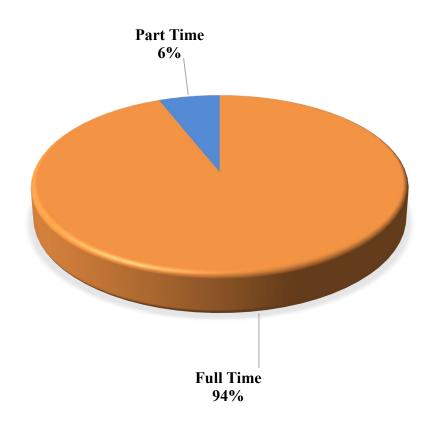
Where did you receive your legal education / training?



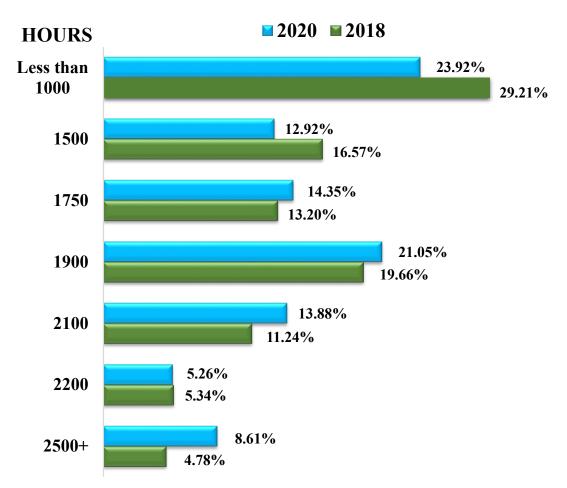
What is your type of employment?



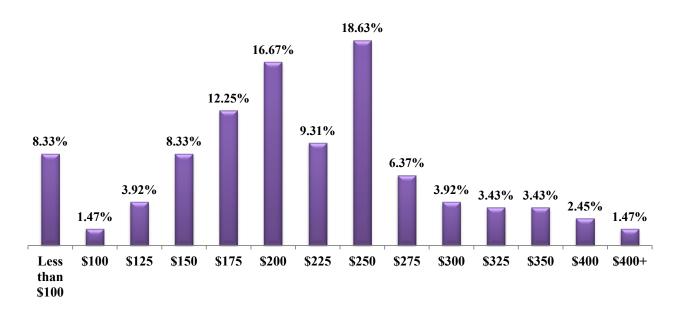
What is the status of your practice /employment?



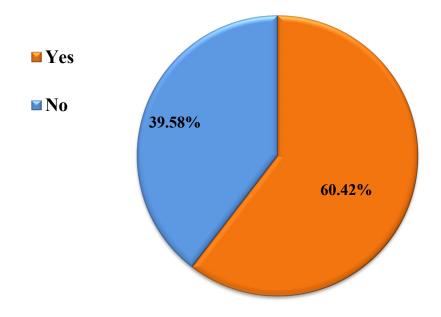
On average, how many billable hours do you have per year? (2020 / 2018 Comparative)



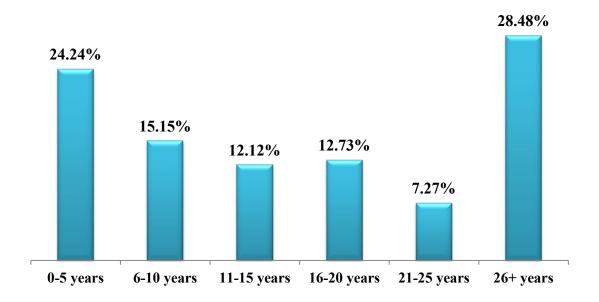
When you charge on an hourly basis, what is your standard hourly rate?



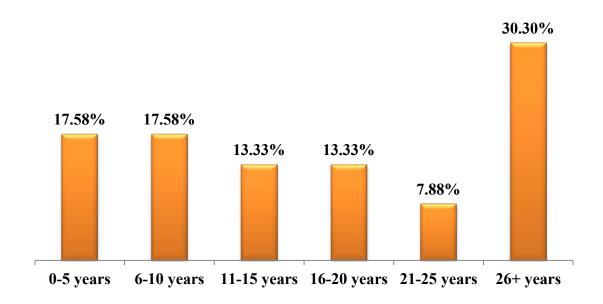
Are you in private practice?



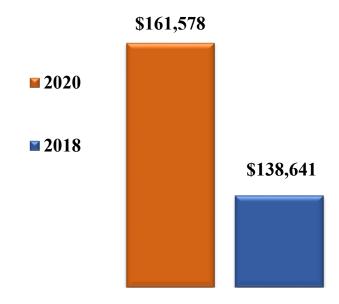
How many years have you been in private practice?



How long have you been a licensed attorney?

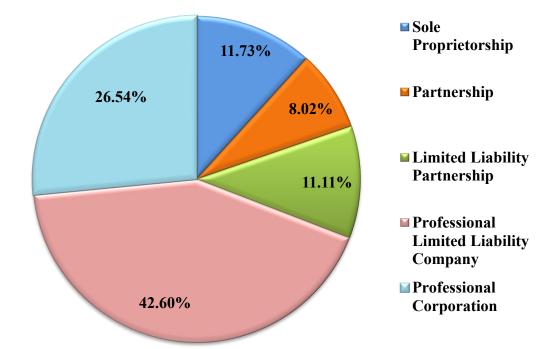


On average, what was your personal annual income from practicing law in 2020? (2020 / 2018 Comparative of all responses)



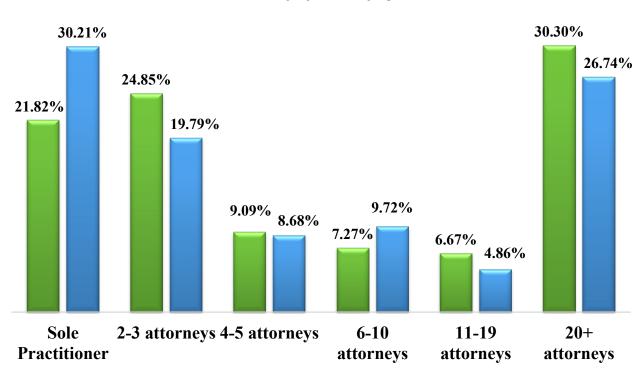
What is the size of your firm? (2020 / 2018 Comparative)

2020



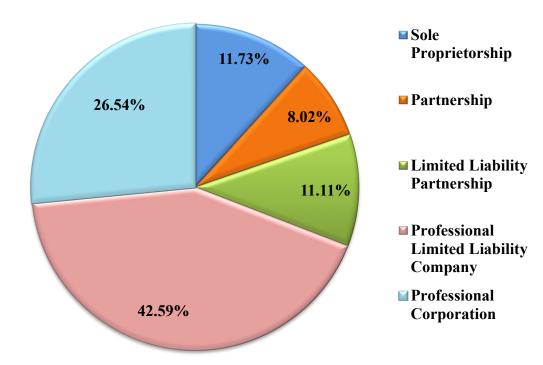
2020 / 2018



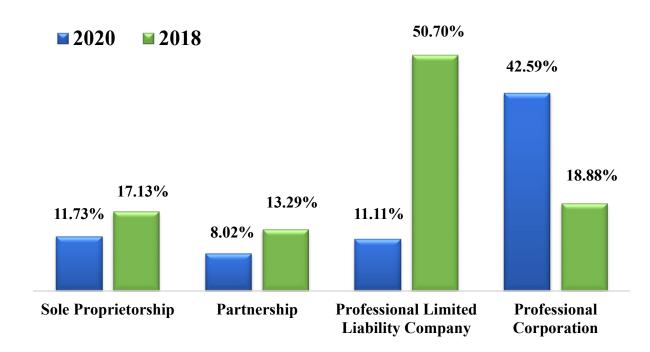


What is the structure of your firm? (2020 / 2018 Comparative)



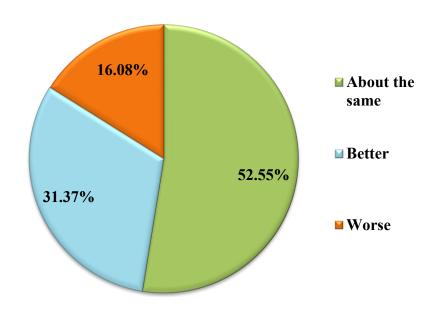


2020 / 2018

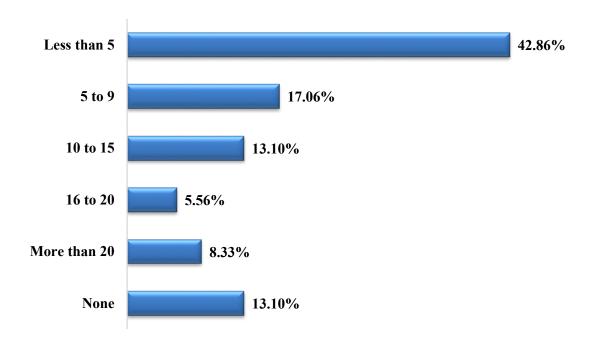


^{*}Limited Liability Partnership was not included in the 2018 Survey.

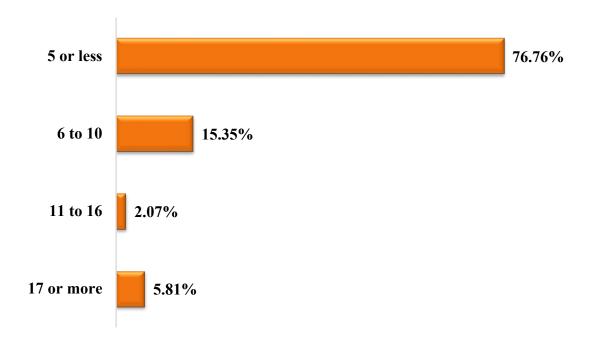
Compared to last year, on the whole, are the economic circumstances of practicing law:



In an average month, how many hours do you spend on civic and community work?



In an average month, how many hours do you spend on pro bono legal work?

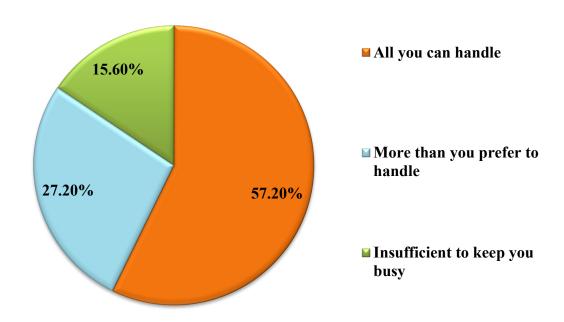


How many work days in 2020 did you take for vacation time?

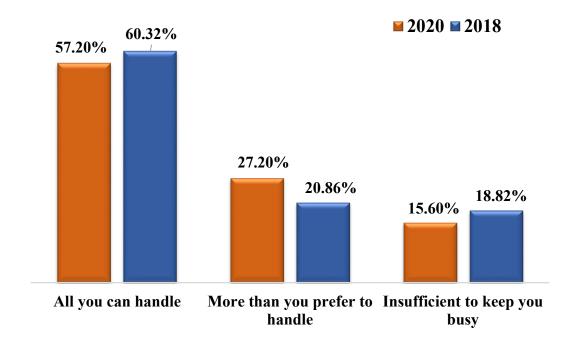


With regards to your own activities, the quantity of your work is: (2020 / 2018 Comparative)

2020

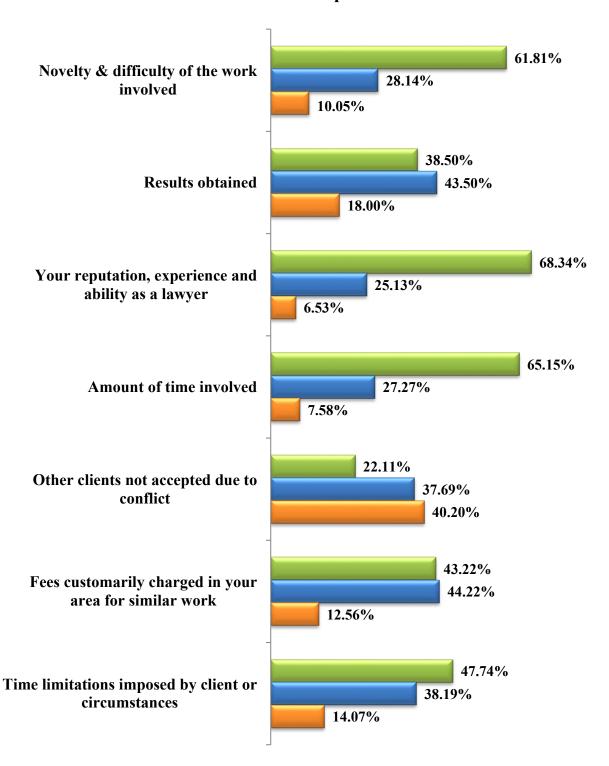


2020 / 2018

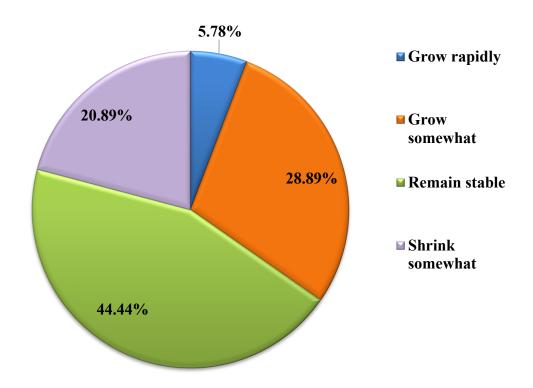


In determining fees, rate the following factors:

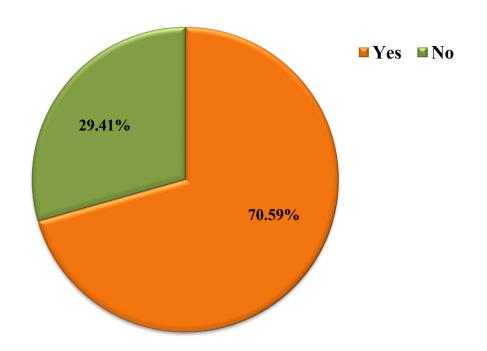
- **■** Very Important
- **■** Moderately Important
- **Not at all Important**



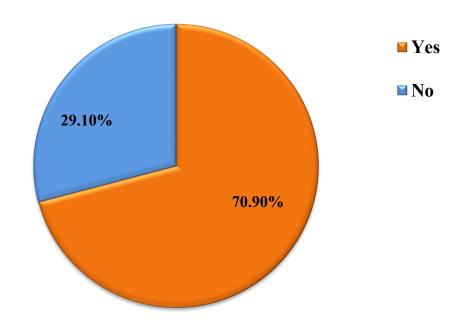
During the next 5 years do you expect the demand for paid billable lawyer services in your area to:



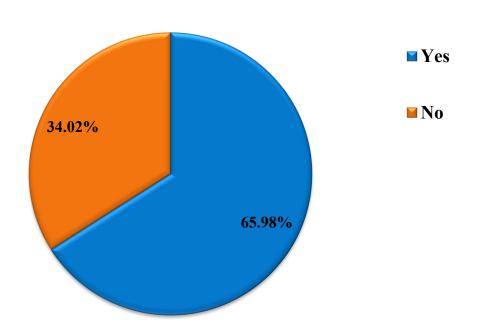
Do you have professional liability insurance?



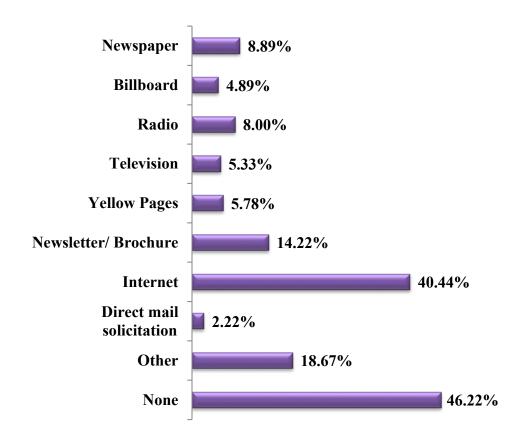
Should attorneys be required to maintain professional liability insurance?



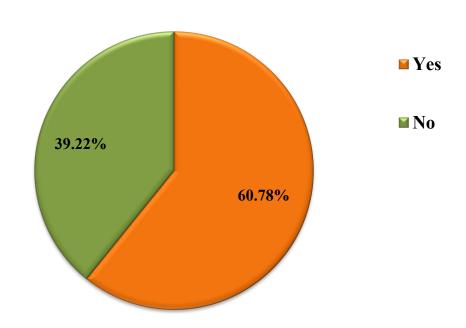
Should attorneys be required to disclose to their clients when the attorney does not maintain professional liability insurance coverage?



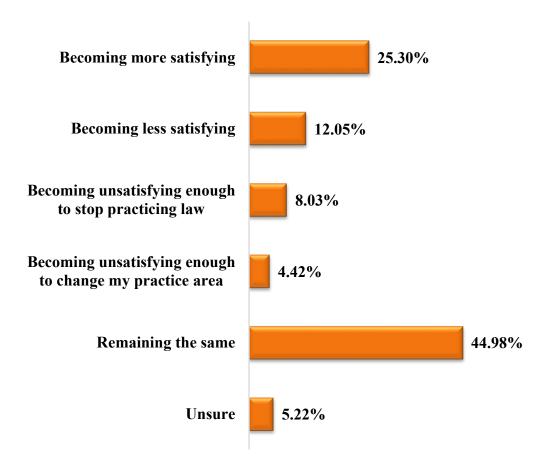
What types of advertising/marketing do you or your firm use?



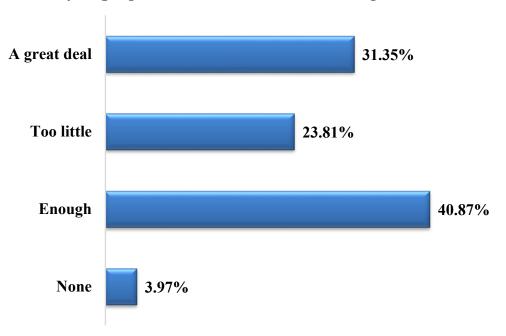
Would you pursue the legal profession as a career if you were making the decision again?



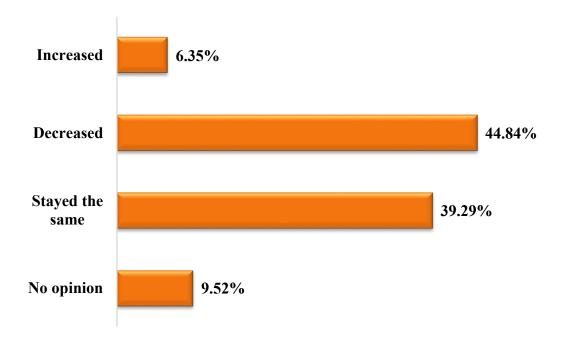
What are your expectations with the practice of law?



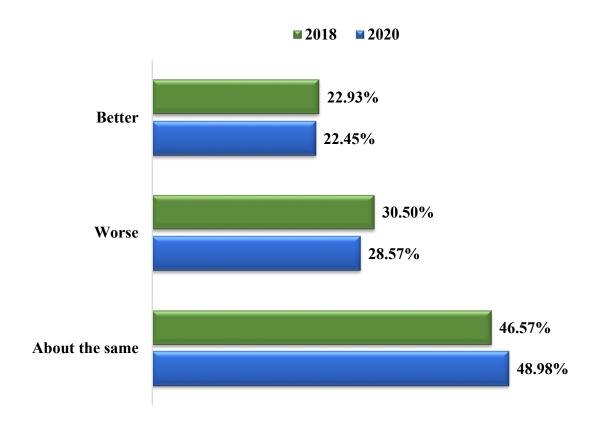
Do you get personal satisfaction from the practice of law?



In the past five years, do you think that the professionalism among lawyers has...



What are your perceptions of the current economic conditions for your law practice compared to prior years? (2020 / 2018 Comparative)



What is your perception of the future economic outlook for your law practice?

